

PARKER 920 EXPLORER MAX





BRAND NEW YACHT



920 EXPLORER MAX

Traditionally, the pilothouse boat market has had two segments: A "comfort" segment for daytrips, weekend trips and excursions, and a tougher segment for watersports, fishing and transport. Previously, pilothouse boats have been designed for one of these two segments, but never before for both. The Parker Explorer MAX is an excellent design for both segments – allowing the customer to adapt the boat to different applications in just minutes.



FOR MORE INFORMATION CONTACT ROYAL YACHTING



+971 (0) 4 399 6399



+971 (0) 50 467 4113 / Sales Manager



www.royalyachting.ae



emirates@royalyachting.ae
























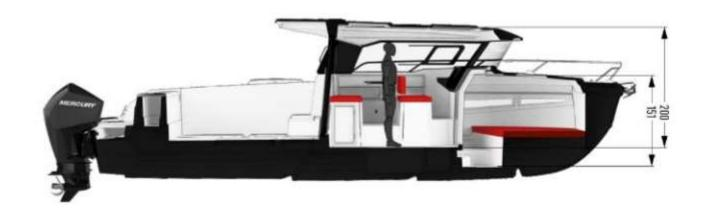


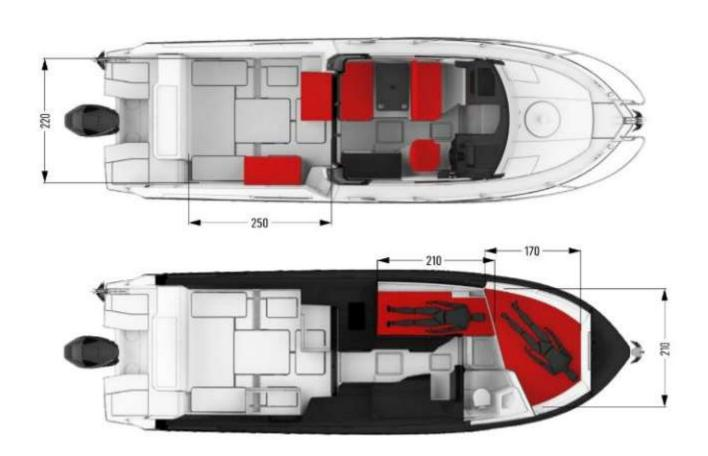














TECHNICAL DATA

Length Overall L.O.A	9.95 m
Beam Overall	2.80 m
Draught without engine	0.4 m
Weight without engine	3100 kg
Fuel tank capacity	230 L / 460
Water capacity	100 L
Black Water Tank	40 L
Persons	10
CE-Classification	B/C
Maximum engine	350 HP